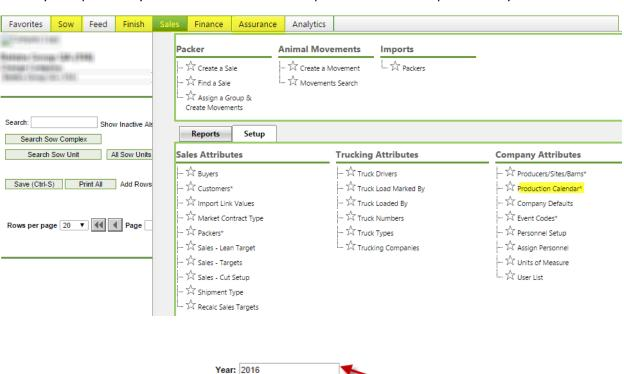




Phone 952.215.3233 • Fax 877.289.3860 • support@metafarms.com

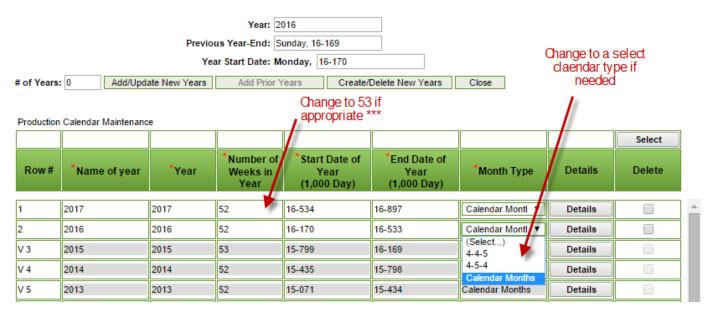
Creating/Adding to a Production Calendar

You must have a calendar set up for every year of production. This should be done prior to the end of the previous year. You may set up several years at a time if desired. Keep in mind that some production years will have 53 vs. 52 weeks.





1 | Page Updated: 12/27/2015



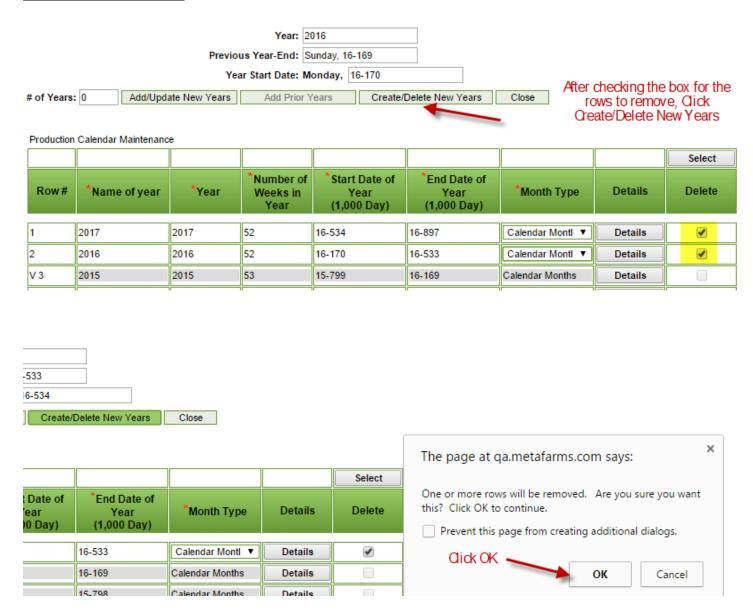
^{**} When entering a 53 week year, you will need to adjust the End Date of Year to allow for the extra week. If it is not the most recent year entered, you will need to adjust any following years Start and End Dates.

Month Type – Most will be Calendar Month. The other options are for 13 Week periods that would be predetermined by your company.

Once all choices are made:



To Delete a Calendar Year:



Note: You cannot delete any year in which data has been entered.